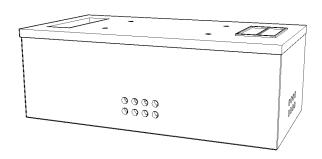
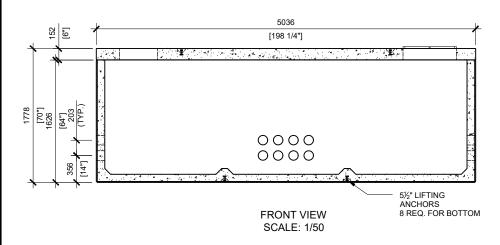
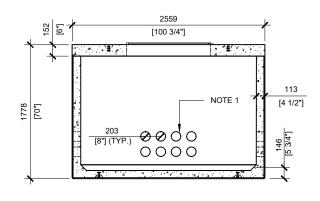


## **GENERAL NOTES:**

- 1. CABLE ENTRY OPENINGS 4-3/4" PVC SEALS
- 2. DELIVERY IS MADE BY CRANE-EQUIPPED TRUCKS
- 3. EXCAVATION MUST BE READY, SAFE AND ACCESSIBLE FOR UNLOADING FROM THE REAR OF THE TRUCK.
- 4. MIN OVERHEAD CLEARANCE OF 18FT (5.5 METRES) IS REQUIRED
- 5. ALL UNITS MUST BE HANDLED WITH PROPER LIFTING EQUIPMENT (I.E. SPREADER BAR)







RIGHT VIEW SCALE: 1/50



MANUFACTURED: LINDSAY, ON 1-800-655-3430 CONCRETE: 35MPa / 5,000PSI AIR ENTRAINMENT: 6-8% REINFORCEMENT: STEEL TO CSA

CAN A23.1 / A23.3. G30.18 Fy=400MPa

**WEIGHT:**LID - 9,206lbs / 4,175kgs
BOTTOM - 21,561lbs / 9,780kgs
BCP505V - 30,767lbs / 13,955kg

DRAWN BY: SR	BCP505V
DATE:	FOUNDATION FOR PADMOUNT TRANSFORMER
SEPT/2023	TO CONDITION OF CONTRACT OF CO